# On Train Accessibility Guide

**March 2024** 

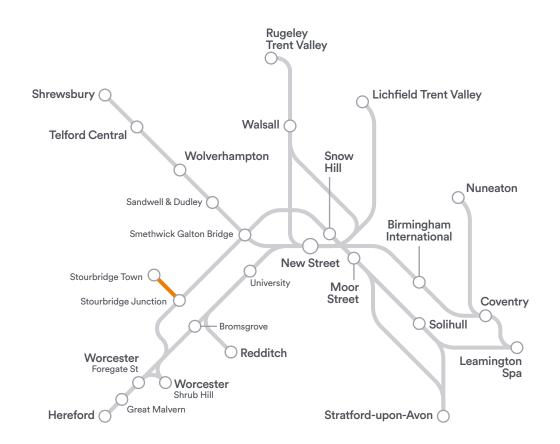






## **Class 139**

|          | Onboard<br>Team Crew | Yes | Conductor   |
|----------|----------------------|-----|---|
| Ė        | Wheelchair space     | Yes | 1 in standard   |
|          | Mobility scooter     | Yes | Can travel in<br>the wheelchair<br>space if within<br>700x1200mm. |
|          |                      |     | Can be folded and carried as luggage                              |
| 75       | Accessible toilet    | No  |   |
|          | Boarding<br>ramp     | No  | Not required - level<br>boarding between<br>train and platform    |
|          | Priority seating     | Yes |   |
| <b>=</b> | Aural information    | No  |   |
| •        | Visual information   | Yes |   |
|          |                      |     |   |

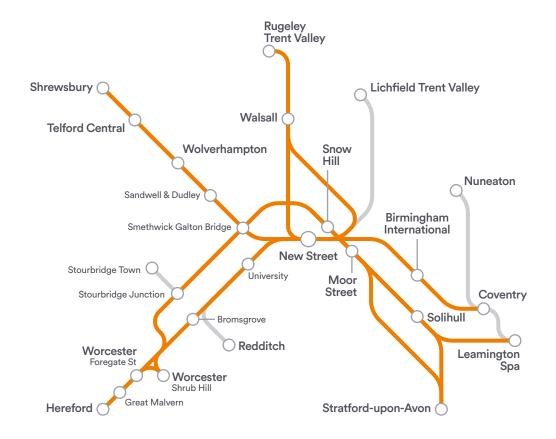






# Class 170/5/6

| =          | Onboard<br>Team Crew  | Yes | Conductor  |
|------------|-----------------------|-----|--|
| Ġ          | Wheelchair space      | Yes | 2 in standard  |
| *          | Mobility<br>scooter   | Yes | Can travel in the wheelchair space if within 700x1200mm. |
|            |                       |     | Can be folded and carried as luggage                     |
| <b>7</b> 5 | Accessible toilet     | Yes |  |
|            | Boarding ramp         | Yes |  |
| Ė          | Priority seating      | Yes |  |
| <b>=</b>   | Aural information     | Yes | Manual   |
| •          | Visual<br>information | Yes |  |
|            |                       |     |  |

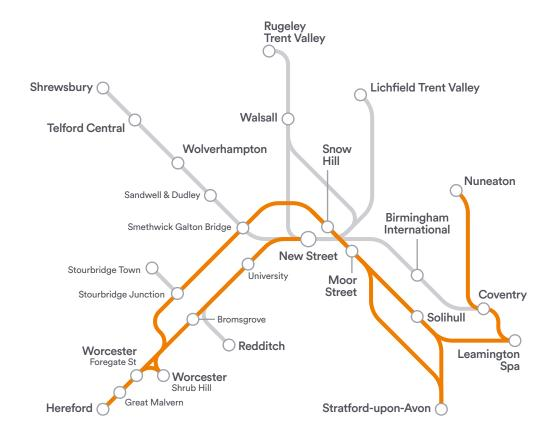






## **Class 172/0**

|          | Onboard<br>Team Crew | Yes | Conductor   |
|----------|----------------------|-----|---|
| Ė        | Wheelchair space     | Yes | 2 in standard   |
|          | Mobility scooter     | Yes | Can travel in<br>the wheelchair<br>space if within<br>700x1200mm. |
|          |                      |     | Can be folded and carried as luggage                              |
| 75       | Accessible toilet    | Yes |   |
|          | Boarding<br>amp      | Yes |   |
| Ė(       | Priority seating     | Yes |   |
| <b>=</b> | Aural information    | Yes | Automatic   |
| •        | Visual information   | Yes |   |
|          |                      |     |   |

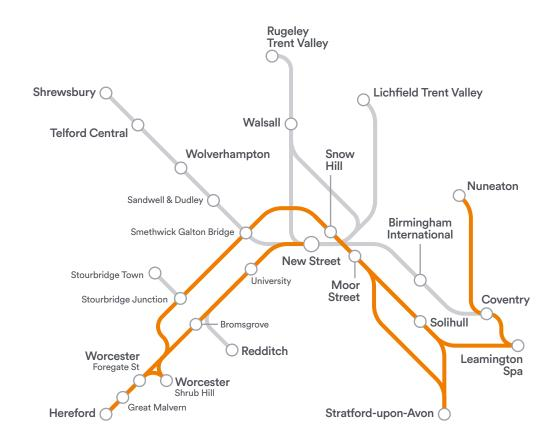






# Class 172/2/3

|          | Onboard<br>Team Crew | Yes | Conductor  |
|----------|----------------------|-----|--|
| Ė        | Wheelchair space     | Yes | 2 in standard  |
|          | Mobility<br>scooter  | Yes | Can travel in the wheelchair space if within 700x1200mm. |
|          |                      |     | Can be folded and carried as luggage                     |
| 75       | Accessible toilet    | Yes |  |
|          | Boarding ramp        | Yes |  |
|          | Priority seating     | Yes |  |
| <b>=</b> | Aural information    | Yes | Automatic  |
| •        | Visual information   | Yes |  |
|          |                      |     |  |

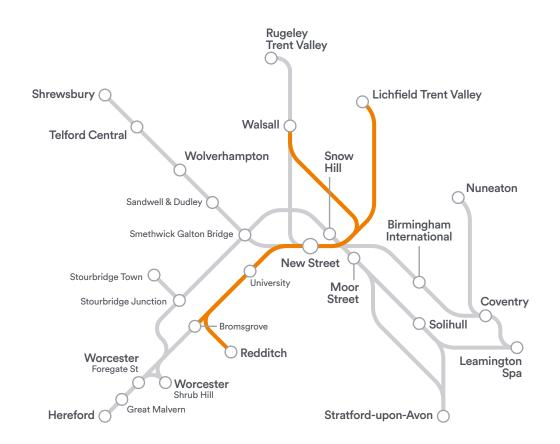






# **Class 323**

|          | Onboard<br>Team Crew  | Yes | Conductor   |
|----------|-----------------------|-----|---|
| Ė        | Wheelchair space      | Yes | 2 in standard   |
|          | Mobility scooter      | Yes | Can travel in<br>the wheelchair<br>space if within<br>700x1200mm. |
|          |                       |     | Can be folded and carried as luggage                              |
| 75       | Accessible toilet     | Yes |   |
|          | Boarding ramp         | Yes |   |
| <b>E</b> | Priority seating      | Yes |   |
| <b>=</b> | Aural information     | Yes | Automatic   |
| •        | Visual<br>information | Yes |   |

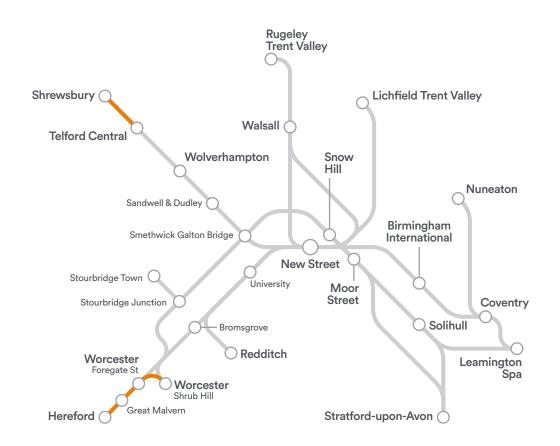






# **Class 196**

|          | Onboard<br>Team Crew | Yes | Conductor   |
|----------|----------------------|-----|---|
| Ė        | Wheelchair space     | Yes | 2 in standard   |
|          | Mobility scooter     | Yes | Can travel in<br>the wheelchair<br>space if within<br>700x1200mm. |
|          |                      |     | Can be folded and carried as luggage                              |
| 75       | Accessible toilet    | Yes |   |
|          | Boarding ramp        | Yes |   |
| <b>E</b> | Priority seating     | Yes |   |
| <b>=</b> | Aural information    | Yes | Automatic   |
| •        | Visual information   | Yes |   |







## Class 730/1/2

| =        | Onboard<br>Team Crew  | Yes | Conductor  |
|----------|-----------------------|-----|--|
| Ė        | Wheelchair space      | Yes | 2 in standard  |
|          | Mobility<br>scooter   | Yes | Can travel in the wheelchair space if within 700x1200mm. |
|          |                       |     | Can be folded and carried as luggage                     |
| 75       | Accessible toilet     | Yes |  |
|          | Boarding ramp         | Yes |  |
| <b>L</b> | Priority seating      | Yes |  |
| <b>=</b> | Aural information     | Yes | Automatic  |
| •        | Visual<br>information | Yes |  |

